

SIGNAL SOURCES RFTxV578-708

Features:

- Long Life Battery operation
- **Economical**
- Small & Rigid design

Description:

The RFTxV578-708 is a transmitter which operates in frequency ranges from 5790 MHz to 7060 MHz The signal output uses an SMA connector to facilitate the connection to RF test equipment.

Applications:

- Scientific equipment manufacturer
- **EMC Test laboratories**
- Antenna manufacturer
- Testing of shielding effectiveness
- Engineering and technology colleges
- **Amateur Radio services**
- **SHF** band Applications

Standard Accessories:

- Charger (Figure 1)
- SMA(M) to SMA(M) 50 Ohms cable 10" (Figure 2)

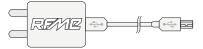
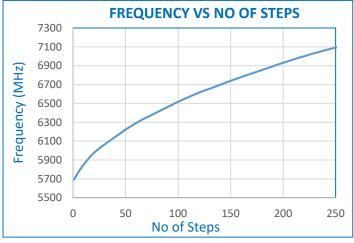


Figure 1



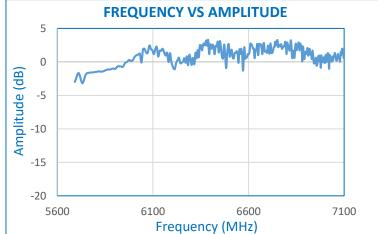
Figure 2





Electrical Specifications:	
Frequency Range:	5790 MHz to 7060 MHz
Output Power:	0 ±3 dBm
Harmonics:	Min 13 dBc
VSWR:	2:1, all Phases
Output Impedance:	50 Ohm
Mode of Operation:	Single/ Sweep
Sweep Time:	1s/2s/5s/10s
Phase Noise:	-102dBc/HZ @ 100KHz
Frequency Drift Rate:	0.8 MHz/°C
Center Frequency Drift:	1 %
Number of Steps:	250
Frequency Resolution:	10 MHz Typical
Display:	4 Digit 7 Segment
Operating temperature:	0 °C to 50 °C
Battery Operation :	8 Hour for single charge
Connector:	SMA Female
Power Consumption:	0.3 Watt (Max.)

Mechanical Specifications: Dimensions (mm): (A) = 138.2(H) = 115(S) = 66.4Shape: Hexagonal shape Weight 300 gm



sales@rfme.in